### MASSACHUSETTS Malden Public Schools

1

## CONTINUED DISTRICT RESPONSES

Successor Contract Negotiations with the Malden Education Association Units A, B and C

April 10, 2025

# Agenda School Committee Responses to MEA Proposals/Responses

## **Responses to MEA Proposals** Proposals from March 26

- Proposal Group #28
- Proposal Group #29
- Proposal Group #30

### **Other Financially Relevant Proposals**

- Proposal Group #7
- Proposal Group #9
- Proposal Group #10
- Proposal Group #18
- Proposal Group #22
- Proposal Group #24

#### Proposal Group #28

| Pai | rt c |
|-----|------|
|-----|------|

Part b

Part c

Part d

Section i Proposal Group #29

Part a

Part b

Part c

Part d

Section i

Part e

Section i

Subsection 1 Proposal Group #30

| Part a |  |
|--------|--|
| Part b |  |
| Part c |  |
| Part d |  |
| Part e |  |
| Part f |  |
| Part g |  |
|        |  |

## Malden School Committee's **Commitment to Educators**

Malden Public Schools is committed to continuing to provide competitive compensation to our educators and <u>maintaining a financially</u> sustainable budget for our district and city.

#### Proposal Group #28

Part a

Part b

Part c

Part d

Section i Proposal Group #29

Part a

Part b

Part c

Part d

Section i

Part e

Section i

#### Subsection 1 Proposal Group #30

Part a

Part b

Part c

Part d

Part e

Part f

Part g

**Unit A - Current Salary** 

Malden educator salaries are currently above statewide salary averages.

| Unit A                   | Malden<br>SY24-25 |
|--------------------------|-------------------|
| Lowest step<br>and lane  | \$56,452          |
| Highest step<br>and lane | \$111,986         |

\*based on analysis of publicly available contracts

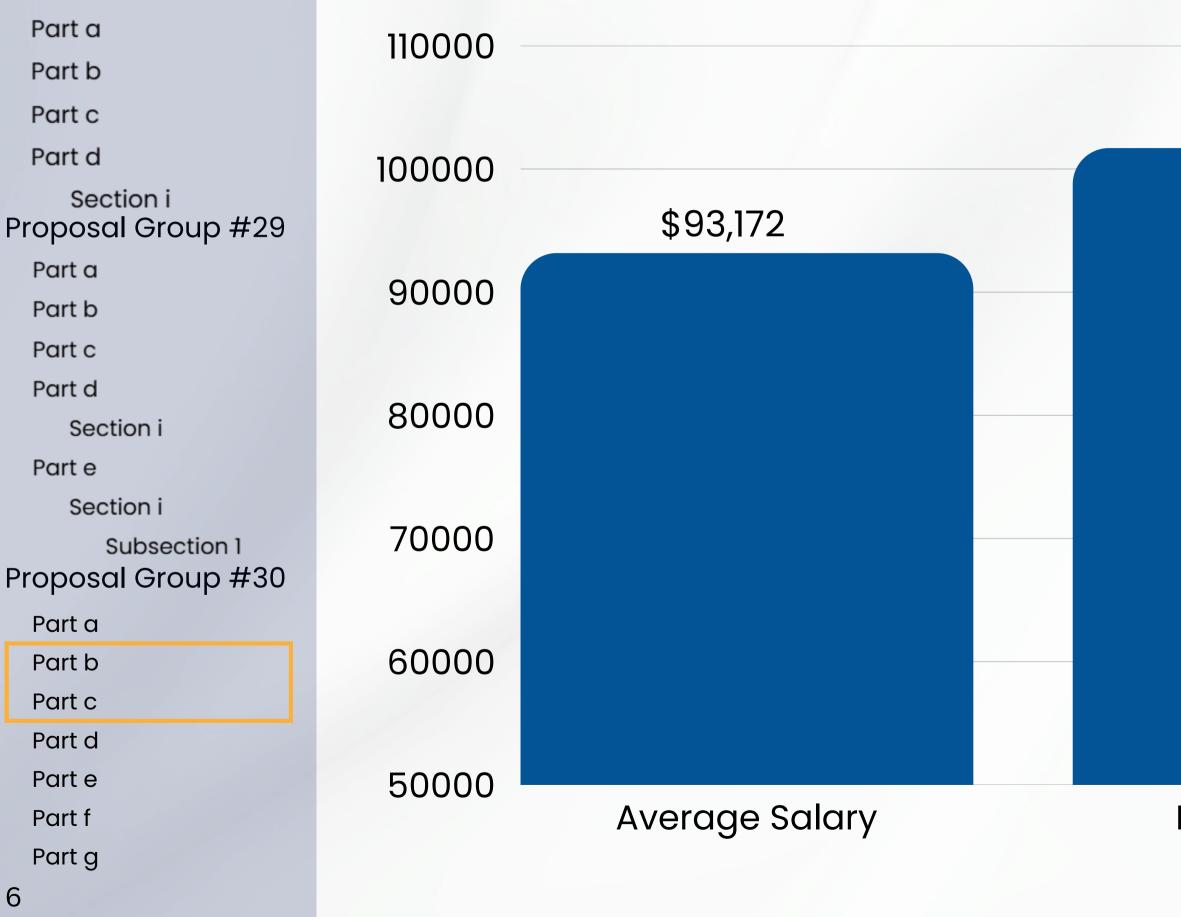
### **ry** ntly above statewide

### Statewide Average SY24-25

### \$54,625

### \$106,714

## **Unit A - Current Salary Distribution**



### \$101,698

#### Median Salary

#### Proposal Group #28

Part a

Part b

Part c

Part d

Section i Proposal Group #29

Part a

Part b

Part c

Part d

Section i

Part e

Section i

#### Subsection 1 Proposal Group #30

Part a

Part b

Part c

Part d

Part e

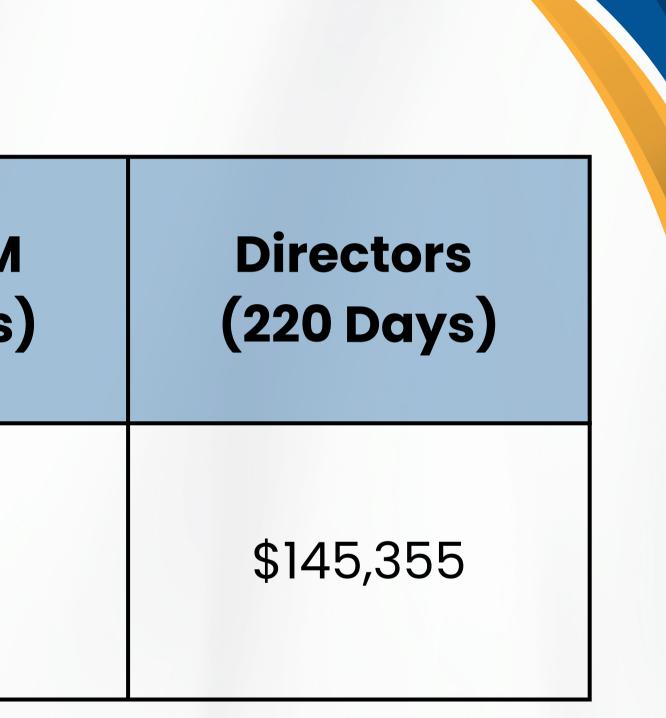
Part f

Part g

## **Unit B - Current Salary**

| Unit B  | AP/HP/PM<br>(206 days) |
|---------|------------------------|
| SY24-25 | \$140,191              |

\*Statewide comparisons are not available due to the variability of Unit B roles and positions in other unions



#### Proposal Group #28

| Part a                          |
|---------------------------------|
| Part b                          |
| Part c                          |
| Part d                          |
| Section i<br>Proposal Group #29 |
| Part a                          |
| Part b                          |
| Part c                          |
| Part d                          |
| Section i                       |
| Part e                          |
| Section i                       |
| Subsection 1                    |
| Proposal Group #30              |
| Part a                          |
| Part b                          |
| Part c                          |
| Part d                          |
| Part e                          |
| Part f                          |
| Part g                          |
| 0                               |

## **Unit C - Past Salary Increases**

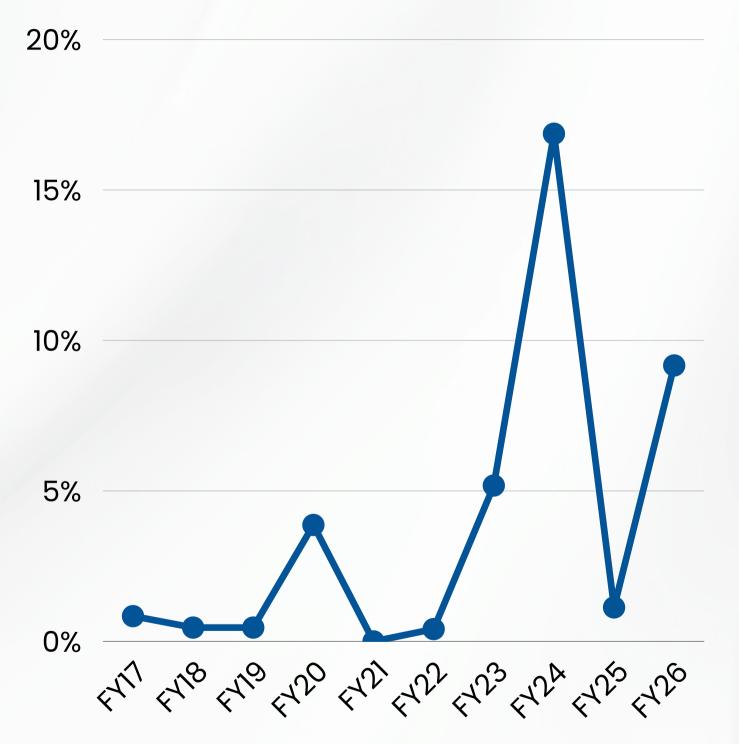
Malden School Committee is proud of the significant increases to our Unit C educators' salaries over the last 3-years

|   | Unit C<br>Hourly<br>Rates | Malden<br>SY21-22 | Malden<br>SY24-25 | % Increase |
|---|---------------------------|-------------------|-------------------|------------|
|   | Lowest                    | \$22,998          | \$31,693          | 39%        |
| / | Highest                   | \$33,052          | \$40,989          | 24%        |

#### Proposal Group #28

| Part a                          |
|---------------------------------|
| Part b                          |
| Part c                          |
| Part d                          |
| Section i<br>Proposal Group #29 |
| Part a                          |
| Part b                          |
| Part c                          |
| Part d                          |
| Section i                       |
| Part e                          |
| Section i                       |
| Subsection 1                    |
| Proposal Group #30              |
| Part a                          |
| Part b                          |
| Part c                          |
| Part d                          |
| Part e                          |
| Part f                          |
| Part g                          |
| 9                               |

### **Fiscal Constraints and Realities** Fluctuation in Chapter 70 funding increases\*



\*State Chapter 70 funding accounts for more than half of the annual revenue for the Malden Public Schools' budget.

#### Proposal Group #28

Part a

Part b

Part c

Part d

Section i Proposal Group #29

Part a

Part b

Part c

Part d

Section i

Part e

Section i

Subsection 1 Proposal Group #30

Part a

Part b

Part c

Part d

Part e

Part f

Part g

### MEA Salary Range Goal - Unit A

| Unit A  | MEA proposed<br>salary goal for<br>2027-28 |
|---------|--|
| Minimum | \$81,000                                   |
| Maximum | \$134,000                                  |



#### Proposal Group #28

Part a

Part b

Part c

Part d

Section i Proposal Group #29

Part a

Part b

Part c

Part d

Section i

Part e

Section i

Subsection 1 Proposal Group #30

Part a

Part b

Part c

Part d

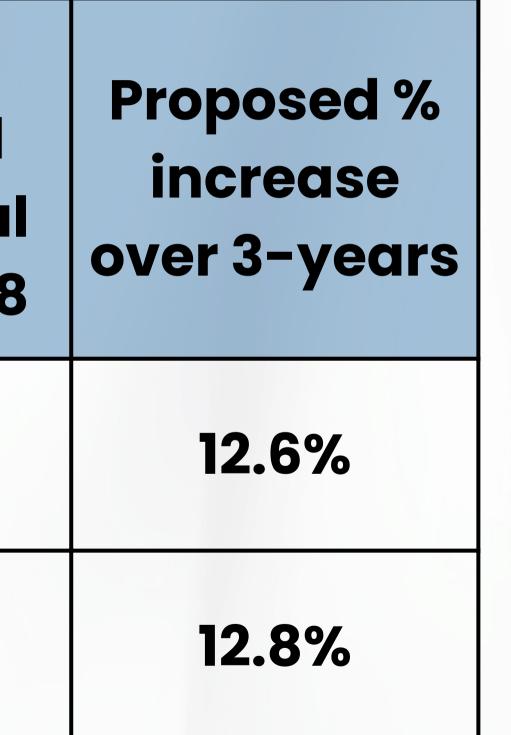
Part e

Part f

Part g

### MEA Salary Range Goal - Unit B

| Unit B  | MEA<br>proposed<br>salary goal<br>for 2027-28 |
|---------|---|
| Minimum | \$158,000                                     |
| Maximum | \$164,000                                     |



#### Proposal Group #28

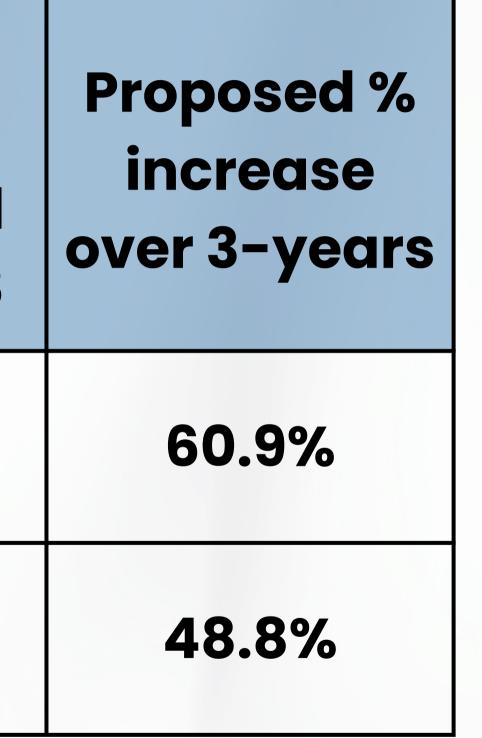
| Part a                          |
|---------------------------------|
| Part b                          |
| Part c                          |
| Part d                          |
| Section i<br>Proposal Group #29 |
| Part a                          |
| Part b                          |
| Part c                          |
| Part d                          |
| Section i                       |
| Part e                          |
| Section i                       |
| Subsection 1                    |
| Proposal Group #30              |
| Part a                          |
| Part b                          |
| Part c                          |
| Part d                          |
| Part e                          |
| Part f                          |

### MEA Salary Range Goal - Unit C

| Unit C  | MEA<br>proposed<br>salary goal<br>for 2027-28 |  |
|---------|---|--|
| Minimum | \$51,000                                      |  |
| Maximum | \$61,000                                      |  |

\*based on current contract yearly salary of 6 hour day, 182 days

Part g



#### Proposal Group #28

|   | Part a                          |
|---|---------------------------------|
|   | Fuitu                           |
|   | Part b                          |
|   | Part c                          |
|   | Part d                          |
| F | Section i<br>Proposal Group #29 |
|   | Part a                          |
|   | Part b                          |
|   | Part c                          |
|   | Part d                          |
|   | Section i                       |
|   | Part e                          |
|   | Section i                       |
|   | Subsection 1                    |

### Proposal Group #30

Part a Part b Part c Part d Part d Part e Part f Part g

### **3-year Additional Cost of MEA Salary Goals**

| Unit                          | Lowest<br>Proposed<br>3-year<br>increase by<br>MEA |    |
|-------------------------------|--|----|
| Unit A                        | 19.7%  | \$ |
| Unit B (206 days)             | 12.6%  |    |
| Unit B (220 days)             | 12.8%  |    |
| Unit C                        | 48.8%  | \$ |
| Total 3-Year Increase in Cost |  |    |

*\*all totals are in addition to current salary costs* 

Estimated 3-year increase in costs (applied to whole salary table)

\$23,135,160 increase

\$411,862 increase

\$174,695 increase

\$3,660,989 increase

### \$27,382,706

#### Other Financial Proposals

Proposal Group #7

Proposal Group #9

Proposal Group #10

Proposal Group #18

Proposal Group #22

Proposal Group #24

Proposal Group #28

Proposal Group #29

Proposal Group #30 14

# Other MEA proposals have significant financial implications apart from MEA base salary goals:

### **Proposal Summary**

Unit A Longevity

Doubling Parental Leave

Additional 4 non-work days

Floating Teacher and ESP at each school

### Total estimated 3-year increase in cost of just some additional proposals

We are continuing to develop projections for the following:

- Units B & C longevity
- Increased Family Sick Leave
- Payment for classroom coverage
- Additional prep time for special education
- Educational advancement awards
- Stipends (athletics, hourly)

| <b>Estimated increase in</b> |
|------------------------------|
| costs over 3-years           |

\$7,188,000 increase

\$6,480,000 increase

\$5,099,726 increase

\$2,740,437 increase

#### \$21,508,163 increase

Proposal Group #28

| Part a                          |
|---------------------------------|
| Part b                          |
| Part c                          |
| Part d                          |
| Section i<br>Proposal Group #29 |
| Part a                          |
| Part b                          |
| Part c                          |
| Part d                          |
| Section i                       |
| Part e                          |
| Section i                       |
| Subsection 1                    |
| Proposal Group #30              |
| Part a                          |
| Part b                          |
| Part c                          |
| Part d                          |
| Part e                          |

Part f

Part g

### 3-year cost increase of lowest proposed MEA salary goal over current budget

| #29      | Current FY25<br>Budget | Total 3-Year<br>Cost of Base<br>Salary Increases<br>(All Units) | % increase to<br>current<br>budget over<br>3-years |
|----------|------------------------|---|--|
| 1<br>#30 | \$93,389,664           | \$27,382,706  | 29.3%  |

#### Proposal Group #28

| Part a |  |
|--------|--|
| Part b |  |
| Part c |  |
| Part d |  |

Section i Proposal Group #29

| Part a                               |
|--------------------------------------|
| Part b                               |
| Part c                               |
| Part d                               |
| Section i                            |
| Part e                               |
| Section i                            |
| Subsection 1                         |
| Proposal Group #3                    |
| 1000301010000 #3                     |
| Part a                               |
|                                      |
| Part a                               |
| Part a<br>Part b                     |
| Part a<br>Part b<br>Part c           |
| Part a<br>Part b<br>Part c<br>Part d |

 $\mathbf{0}$ 

## Malden School Committee Initial Counter Proposal: SY27-28 Salary Range Goals

| SY27-28 | <b>Unit A</b><br>(184 days) | <b>Unit B</b><br>(206 or 220 days) | <b>Unit C</b><br>(182 days,<br>hourly employees) |
|---------|-----------------------------|------------------------------------|--|
| Minimum | \$59,907                    | \$148,772                          | \$30.80 per hour                                 |
| Maximum | \$118,840                   | \$154,252                          | \$39.84 per hour                                 |

# Thank you



